Feed Weighing Systems

Our CHORE-TRONICS® Feed Inventory System

provides an economical means for managing and monitoring feed stored in feed bins on the farm. Producers easily check feed bin weights by using a read-out screen. Getting precise weights aids in better managing feed inventories and helps to prevent costly outof-feed events. Designed to work as a stand-alone system, the feed inventory system also can be connected with Chore-Time's popular C-CENTRAL™ Software to provide remote location and multiple house monitoring.

Load Cell Indicator Control is simple to operate for monitoring feed bin weights.



Easy-to-read four-line viewing screen always remains lit.



Load Cells handle up to 10,000 pounds (4,500 kg) per feed bin leg.



Chore-Time's Mechanical **WEIGH-MATIC® System** uses a reliable beam scale attached to a weigh bin to meter out the amount of feed you select.

Feed moves from the larger storage bin through a feed screener atop the smaller bin for weighing. The screener is



designed to screen foreign objects out of the feed.

Two mechanical scale models are available: a 5,000-pound (2,268-kg) scale and an 8,000-pound (3,628-kg) scale.

Chore-Time's Digital WEIGH-MATIC® System keeps an inventory of the amount of feed in storage at all times without the use of a secondary weigh bin. The system includes temperaturecompensated load cells and has two Digital Scale Indicator options.



Model 200 Indicator



Model 100 Indicator

CHORE-TIME

Let's grow together®

www.choretime.com

Chore-Time is a division of CTB, Inc.

Find your authorized independent distributor at choretime.com/distributor

Chore-Time

Milford, Indiana USA info@choretime.com

Chore-Time Europe Sp. z o.o. Strykowo, Poland

info@choretime.pl

Chore-Time Europe B.V.

Panningen, Netherlands info@choretime.nl

> Volito B.V. Ede, Netherlands info@choretime.nl

> > CT-2514/201904

ALL-OUT®

Feed Management Systems







Count on Chore-Time for experience, reliability, performance and confidence.

Chore-Time's ALL-OUT® Feed Management Systems Make Feed Storage Chores Easier & More Convenient

Choose from a wide variety of sizes and optional features.

- With a variety of models to choose from, Chore-Time's feed bins all come standard with our HYDROSHIELD® Weather Guard, SPRING-LOCK® Lid and High-Capacity 40° Roof.
- Optional features include our ACCESS PLUS® Hopper Access Door, SHAKER-PLATE® Material Flow Control, Ladder System Handrail, Ladder Security Door, Boot Slide Actuator and various weigh systems.



ALL-OUT® Feed Management Systems

Chore-Time has been providing feed bins to the poultry industry since 1957 and led the way in updating its bin design to include features that provided solutions to common industry problems. Chore-Time's Feed Bin today continues to feature the strength, quality, design and warranty backing that result in a bin you can count on for years of reliable service.

- Chore-Time's Feed Bins are manufactured to our exacting quality standards in our own factory.
- Body sheets are formed with the standard 2.66inch (68-mm) corrugation from long-lasting, galvanized steel in gauges ranging from 8 to 20.
- Bin lids, collars, hopper sheets and roof panels receive the same careful attention as body sheets.
- Hoppers are available in 60- and 67-degree angles to match user requirements based on the feed type to be stored. Roofs feature a 40-degree angle for maximum filling and to make the fill hole more visible.

- Bin legs are fabricated from heavy, galvanized steel to make a column-like structure formed with six separate bends or "breaks" for added strength.
- Sturdy ladder system is attached to both the bin roof and side wall. Each ladder rung includes a raised, nonskid top surface as well as an opening on the underside to eliminate moisture accumulation within the rung.
- Bins are assembled using high-strength grade 8 bin seal bolts with special JS-1000[™] weather-resistant coating. Optional polypropylene-encapsulated head bolts provide enhanced corrosion resistance.
- All parts are manufactured to engineering design specifications and quality checked to ensure hassle-free assembly and use.

JS-1000 is not owned or licensed by CTB, Inc. and is the sole property of its respective owner.

Select Hopper Bin Sizes (Additional Models Also Available) Including 40° Roof, SPRING-LOCK® Lid and HYDROSHIELD® Weather Guard

				AUGER FILL – U.S.			AUGER FILL – METRIC			PNEUMATIC FILL – METRIC		
				CAPACITY		HEIGHT	CAPA	ACITY	HEIGHT	CAPACITY		HEIGHT
			40 LB./CUBIC FT.		TO FILL	641 KG/M ³		TO FILL	641 KG/M ³		TO FILL	
MODEL NUMBER‡	DIAMETER IN FEET (METERS)	# OF RINGS	HOPPER ANGLE	TONS	CUBIC FEET	FT-IN	METRIC Tons	CUBIC METERS	М	METRIC TONS	CUBIC METERS	М
45-00601	6 (1.8)	1	60°	3.1	156.9	11' 6"	2.8	4.4	3.5	2.7	4.2	3.35
45-00602	6 (1.8)	2	60°	4.6	231.9	14' 2"	4.2	6.6	4.3	4.0	6.4	4.17
45-00723	7 (2.1)	3	67°	9.0	448.4	20' 1"	8.1	12.7	6.1	7.9	12.3	5.92
45-00724	7 (2.1)	4	67°	11.0	549.8	22' 9"	10.0	15.6	6.9	9.7	15.2	6.73
45-00902	9 (2.7)	2	60°	12.0	597.6	18' 3"	10.8	16.9	5.7	10.4	16.0	5.28
45-00903	9 (2.7)	3	60°	15.4	767.6	20'11"	13.9	21.7	6.4	13.3	20.8	6.10
45-00904	9 (2.7)	4	60°	18.8	937.6	23' 7"	17.0	26.6	7.2	16.4	25.8	6.91
45-00905*	9 (2.7)	5	60°	22.2	1,107.6	26' 3"	20.1	31.4	8.0	19.4	30.3	7.72
45-01203	12 (3.7)	3	60°	29.7	1,484.4	24' 9"	26.9	42.0	7.5	25.7	40.1	7.14

‡Add "PN" after part number for pneumatic fill model.

*Includes ladder safety cage. Safety cages are included as a standard feature for bin ladders exceeding 20 feet (6 meters) in height, conforming with U.S. OSHA standards


Features and Options for ALL-OUT® Bin Performance



STANDARD with any FLEX-AUGER® Model or 4-inch (102-mm) solid-core auger - Chore-Time's Red Translucent, **Polycarbonate Boot Transition** offers high strength and impact resistance. Available in straight-out and 30-degree configurations, the transition retrofits to most existing feed bins with 16-inch (406-mm) diameter hopper openings. Optional clear model also available.

OPTIONAL - Ladder Security Door helps restrict unauthorized access to the

feed bin's ladder.



STANDARD – Our **SPRING-LOCK**® Feed Bin Lid and Opener (patented) aids in biosecurity by permitting bins to be opened from a remote location. Bins are easily opened with one hand, yet feature a positive, spring-aided closing action. When open, the lid slides down and out of the way of the feed truck's auger.



CHORE-TIME

STANDARD - Chore-Time's HYDROSHIELD® Weather Guard directs moisture to drip off the bin's sidewall and helps keep water off the bin's hopper and boot.



Handrails (patented) are available for our sturdy ladder system.

OPTIONAL - Manual Boot Slide Actuator System

helps producers coordinate the use of feed stored in

pairs of feed bins so birds

don't miss a feeding.




OPTIONAL – By removing a few bolts, our **ACCESS PLUS® Door Panel** lifts inside of the bin for clean-



innovative SHAKER-**PLATE® Material Flow Control** is suspended inside the feed bin's hopper. The SHAKER-PLATE Unit vibrates to create mass flow for the stored feed. The economical-to-operate unit automatically activates whenever the unloading


OPTIONAL - Chore-Time's







out for easier access to the ing chores between flocks.



auger is running.