



Chore-Time VERSA® PLUS Colony Systems Specifications for 3-High to 12-High Systems

Housing Style		Compartment Size (w x D)	Floor Area	Birds per Comp.	Bird Space	Nipples per Comp.	Birds per Nipple	Feeder Space per Comp.	Feeder Space per Bird
A	Conventional Housing	30.0 x 32.1 in 76.2 x 81.5 cm	963 in ² 6,212.9 cm ²	14	68.7 in ² 443.2 cm ²	2	7	30 in 76.2 cm	2.14 in 5.44 cm
В	Unfurnished Colony Housing	60.0 x 32.1 in 152.4 x 81.5 cm	1,926 in ² 12,425.8 cm ²	28	68.7 in ² 443.2 cm ²	4	7	60 in 152.4 cm	2.14 in 5.44 cm
с	Fully Enriched Colony Housing	150.0 x 64.2 in 381.0 x 163.1 cm	9,630 in ² 62,128.9 cm ²	80	120.3 in ² 776.1 cm ²	12	6.6	300 in 762.0 cm	3.75 in 9.53 cm
D	Fully Enriched Colony Housing	150.0 x 32.1 in 381.0 x 81.5 cm	4,815 in ² 31,064.5 cm ²	40	120.3 in ² 776.1 cm ²	6	6.6	150 in 381.0 cm	3.75 in 9.53 cm

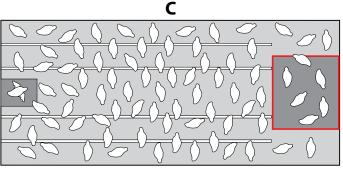
Graphical Representation of Various VERSA® PLUS Colony System Configurations



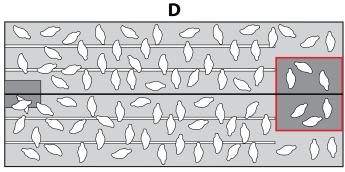
Conventional Housing



Unfurnished Colony Housing



Fully Enriched Colony Housing



Fully Enriched Colony Housing