

# SENSOR PLUS™ Drop Tube Switch with Heater

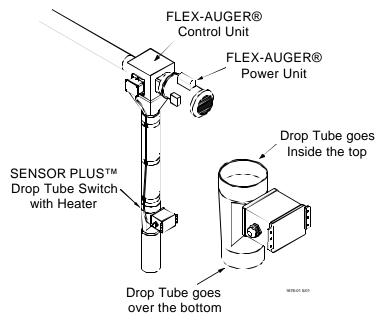
#### Part Number 46316

### Introduction

The SENSOR PLUS<sup>TM</sup> Drop Tube Switch with Heater has been designed to work with the Model 55, 75, 90, and HMC FLEX-AUGER® Fill Systems.

The SENSOR PLUS<sup>TM</sup> Drop Tube Switch with Heater has a built in heater to dissipate moisture around the sensor.

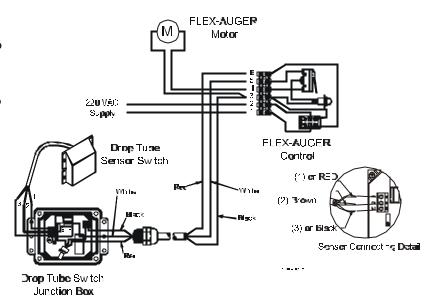
The SENSOR PLUS™ Drop Tube Switch with Heater can be installed to the Control Unit Funnel or in-line on the Drop Tube.



## **Wiring Diagram**

See diagram at right.

- 1. Black wire from Drop Tube Switch to terminal number 6 in the FLEX-AUGER Control.
- White wire from Drop Tube Switch to terminal number 3 in the FLEX-AUGER Control.
- 3. Red wire from Drop Tube Switch to terminal number 5 in the FLEX-AUGER Control.



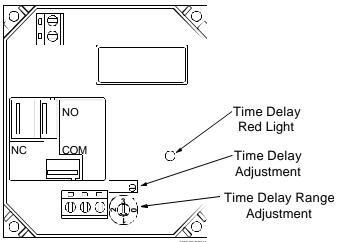
46316 DROP TUBE SWITCH WIRING DIAGRAM

## **Time Delay Adjustment**

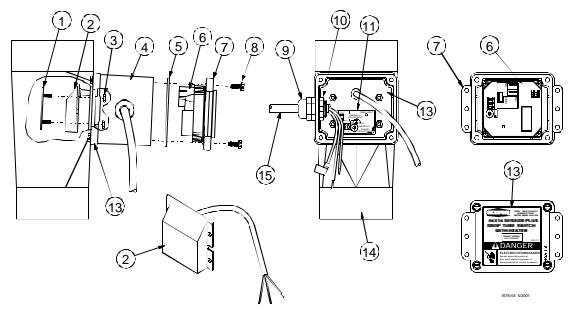
The time delay is set at the factory at 10 to 15 seconds.

- 1. Select a time delay range for the SENSOR PLUS switch. The ranges are:
  - 0 0 to 5 minutes
  - 1 0 to 10 minutes
  - 2 0 to 30 minutes
  - 3 0 to 60 minutes
- 2. With power applied, locate the Time Delay Red Light in the junction box. A slow blinking light means that the time delay is long.
- 3. Turning the Time Delay Adjustment counterclockwise will shorten the time delay and make
  the light blink faster, turning the Time Delay
  Adjustment clockwise will lengthen the time delay and m

Adjustment clockwise will lengthen the time delay and make the light blink slower.



# **SENSOR PLUS Drop Tube Switch Parts List**



| Item | Description                           | Part No. |
|------|---------------------------------------|----------|
| 1    | Screw Assembly                        | 46314    |
| 2    | Machined Sensor with Heater           | 46266    |
| 3    | #6-32 Nut                             | 771      |
| 4    | Machined Junction Box                 | 42627-1  |
| 5    | Gasket                                | 6777     |
| 6    | Sensor Plus Circuit Board with Heater | 46266    |
| 7    | Junction Box Bottom Cover             | 6956     |
| 8    | #10 Screw                             | 28075    |

| Item | Description                         | Part No. |
|------|-------------------------------------|----------|
| 9    | 1/2" Water Tight Connector          | 23779    |
| 10   | Plastic Conduit Lock Nut            | 43662    |
| 11   | Adjustment Decal                    | 2526-409 |
| 12   | Machined Junction Box Cover         | 46313    |
| 13   | Danger/Product Identification Decal | 2529-771 |
| 14   | Drop Tube Housing                   | 46315    |
| 15   | Cord Assembly                       | 4999-106 |

MF1676C